Class of 2026 Sophomore Parent Night



Agenda

- Introductions
- Review
- Academic Support
- Student Success
- College and Career
- Looking Ahead
- Empowering Students

Prayer



Sophomore Counseling Team

Nick Pavgouzas, Assistant Principal

Rosaly Lugaro, Director of School Counseling & College and Career

Diana Tompkins, Director of School Counseling & Academic Support

Jennifer Doig, 10th grade School Counselor

Amanda Thomas & Heidi Hattabaugh, Mental Health Counselors



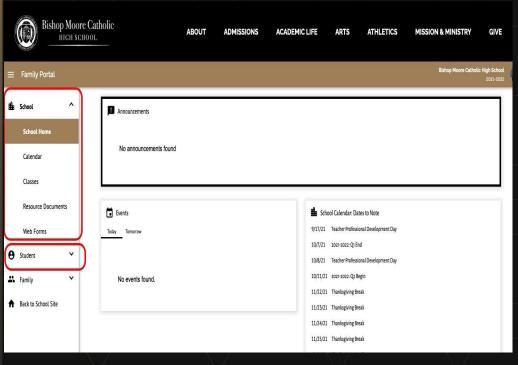
Review: Graduation Requirements

- 28 Credits
- 2.0 GPA
- 100 Community Service hours

Religion	4
English	4
Math	4
Social Studies	4
Science	3
Art (Fine, Performing, or Practical)	1
НОРЕ	1
Additional Electives	7



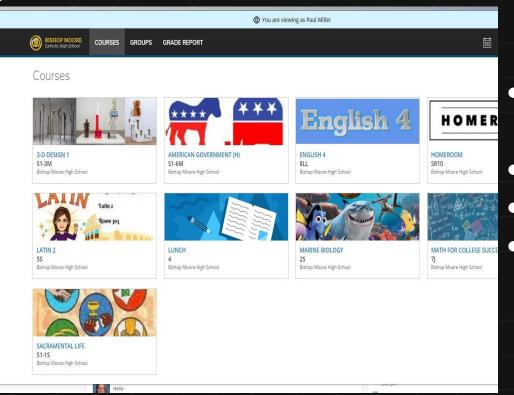
Review: FACTS (RenWeb)



- Student Information
 - Schedule
 - o Grades
 - o Attendance
- Documents
- Web Forms



Review: Schoology



- Parent access code in FACTS
- Assignments
- Class / Group Updates
- Student messaging



Student Success Center

Campus wide support all students have access to.

- Mary Pryor, Director
- Theresa DePrinzio, Student Success Coach
- Armani Garrick, Student Success Coach

shop Moore Student Success Center. Mar



Student Success Center

- Located in Dorsey Hall, open M-F from 7-3:30 PM
- Except Wednesday hours which are 7-2:30PM
- Open All 3 lunches
- Student Tutoring Teacher/Peer tutoring
- Student Coaching-Goal Setting, Time Mgmt, Test Taking
- Student Mentoring- Self Advocates, Behavior, Attendance

We Look forward to seeing all students.



Academic Support Program

- Diana Tompkins, Director of Academic Support
- Siobhan Henderson, Academic Support Teacher
- Kate O'Reilly, Academic Support Teacher
- Andre Wright, Academic Support Teacher
- Michael Hennessey, Director of Curriculum



Academic Support Program

- Support for students with learning challenges or documented disabilities.
 - Reasonable accommodations
 - Mentorship
 - Classroom support
- Executive functioning resources and instruction
- Facilitate accommodations request for standardized testing



College and Career Center

Rosaly Lugaro, Director of the College and Career Center

Eric Hennes, College and Career Counselor Kristina Roberts, College and Career Counselor Jennifer Etscorn, Associate Director of College Outreach Gracie Mazanec, College and Career Specialist

* Students are assigned a College and Career Counselor in the Spring of their junior year. All students are welcome to visit the CCC 7:30-3:30.



2-year & 4-year Options

- 2-year College Admissions
 - 2.0 GPA
 - A.A., A.S., or Direct Connect Programs
 - Scholarship Opportunities
- 4-year College Admissions
 - 3.0 GPA and test scores (or test optional)
 - Meeting minimums does not guarantee admission
 - Scholarships and other Fin Aid available



Creating a Balanced College List

- Admissions averages/mid-ranges
 - Reach (1-2)
 - Viable or Target (3-5)
 - o Safety (1)
- GPA calculation varies
- Test optional and scores required



FL State University System 23-24 Matrix

	ı	SUMMER SEMESTER						FALL SEMESTER								
	NAME OF INSTITUTION	Total Enrollment	Total Undergraduate Enrollment (2022)	Number of FTIC Applications	Number of FTIC Admits	Average or middle 50% FTIC GPA	Middle 50% Admit FTIC SAT	Middle 50% Admit FTIC ACT	Number of FTIC Applications	Number of FTIC Admits	Average or middle 50% FTIC GPA	Middle 50% Admit FTIC SAT	Middle 50% Admit FTIC ACT	SSAR/SPARK	Self-Reported Test Scores	2+2 Program
FAMU	FLORIDA AGRICULTURAL AND MECHANICAL UNIVERSITY	7,803	4,933	1104	520	3.53	990 – 1140	19 – 24	21,415	4,186	3.91	1070 – 1240	22 – 27	Yes	No	FAMU IGNITE
FAU	FLORIDA ATLANTIC UNIVERSITY	29,614	23,067	6,292	4,280	3.58	1010 – 1150	20 – 24	30,337	17,727	3.70 – 4.30 / 4.0	1090 – 1250	22 – 28	Yes	Yes	Link to FAU
Florida Gulf Coast University	FLORIDA GULF COAST UNIVERSITY	16,004	14,481	1,796	1,112	3.57 – 4.39	1020 – 1180	19 – 24	17,949	11,265	3.76 – 4.51	1080 – 1230	21 – 26	No	No	Destination FGCU
FIU	FLORIDA INTERNATIONAL UNIVERSITY	55,687	45,442	7,810	5,923	3.9 – 4.4	1060 –1170	21 – 24	16,487	5,373	4.1 – 4.7	1240 – 1370	26 – 30	No	No	Connect4 Success
FLORIDA POLY	FLORIDA POLYTECHNIC UNIVERSITY	1,593	1,531	N/A	161	3.8 – 4.5	1120 – 1220	25 – 27	2,483	1,120	4.0 – 4.7	1250 – 1390	28 - 32	Yes	Yes	South Florida State College & Polk State College
	FLORIDA STATE UNIVERSITY	44,161	32,936	12,775	4,614	4.1 – 4.5	1230 – 1320	26 – 30	62,046	14,128	4.3 - 4.6	1340 – 1450	29 – 33	Yes	Yes	Aspire TCC2FSU
New College	NEW COLLEGE OF FLORIDA	689	669	N/A	N/A	N/A	N/A	N/A	2,782	1,511	4.03	1100 – 1310	22 – 29	Yes	Yes	NCF Transform
UCF UNIVERSITY OF CENTRAL FLORIDA	UNIVERSITY OF CENTRAL FLORIDA	68,406	58,721	11,600	7,640	3.9 – 4.3 / 4.10	1170 – 1240	23 – 26	43,332	16,157	4.1 – 4.5 / 4.30	1260 – 1380	26 – 30	Yes	No	Direct Connect
UF PLONIES	UNIVERSITY OF FLORIDA	60,795	38,011	See Fall for combined	2,964	4.4 – 4.6	1240 – 1390	27 – 31	66,866	12,742	4.4 – 4.6	1370 – 1510	31 – 34	Yes	Yes	Gator Engineering @ Santa Fe and State College of Florida
UNF	UNIVERSITY OF NORTH FLORIDA	16,517	14,282	1,982	1,359	3.11 – 3.74	950 – 1120	21 – 27	17,749	12,562	3.80 - 4.44	1060 – 1250	21 – 27	Yes	No	Transfer2UNF
UNIVERSITY " SOUTH FLORIDA	UNIVERSITY OF SOUTH FLORIDA	49,766	36,948	13,849	9,067	3.90 – 4.29	1100 – 1200	22 – 25	51,348	17,648	4.10 – 4.59	1250 – 1390	27 – 31	Yes	No	FUSE
BRITESSITY of WEST FLORIDA	UNIVERSITY OF WEST FLORIDA	13,504	9,280	673	271	3.81	970 – 1150	19 – 24	9,397	5,212	3.95	1050 – 1230	21 – 27	Yes	No	2UWF



pcuf.net

3 3		N	N 2 2	S. 107 S. 107							
	PCUF								***		
					EMBRY-RIDDLE					ide instutuion name refli	
		ADVENT HEALTH UNIVERSITY*	BARRY UNIVERSITY*	ECKERD COLLEGE	AERONAUTICAL UNIVERSITY	FLAGLER COLLEGE	FLORIDA INSTITUTE OF TECHNOLOGY*	FLORIDA SOUTHERN COLLEGE	JACKSONVILLE UNIVERSITY	KEISER UNIVERSITY FLAGSHIP CAMPUS	LYNN University
	PRIVATE COLLEGES &										
	LOCATION	www.ahu.edu	WWW.barry.edu MIAMI, FL	www.eckerd.edu ST. PETERSBURG. FL	daytonabeach.erau.edu	www.flagler.edu ST. AUGUSTINE. FL	www.fit.edu	wwwflsouthern.edu LAKELAND. FL	JACKSONVILLE, FL	www.kdsensivesty.edu/estiental	www.lynn.edu
	UNDERGROUATE/FULL TIME ENROLLMENT	ORLANDO, FL 1166	2.868	1.970	DAYTONA BEACH, FL 6,500	2,500	MELBOURNE, FL 3.459	2.834	2.771	WEST PALM BEACH, FL 1150	BOCA RATON, FL 2,252
	PERCENTAGE OF UNDERGRADUATES FROM FLORIDA	80%	65%	20%	38%	55%	40%	60%	55%	45%	36%
	ADMISSION DEADLINE	JUL 1, NOV 1, & MAR 1	ROLLING	WOV ISSEARCE ACT, WAR 15 FOLLING	JAN 15 & ROLLING	NOV1 (ED) & MARCH1 (RD)	ROLLING	NOV1EARLY ACTION & MAR 1 FOLLING	ROLLING	ROLLING	WOV 15 EARLY ACT, MAR 1 ROLLING
	AUMISSION DEADLINE MIDRANGE GPA	3.1-3.5	3,38	3.2-3.6	3.89	3,55	3.85	3.6 - 4.1	3.61	3.0-3.2	3.88
	MIDRANGE/AVG. SAT (CR & M, MIDDLE 50%)	Test Optional*	960*	1100-1275*	1200-1399*	1150	1150-1340	1170-1310	1060-1230	990	1140
	MIDRANGE/AVG. ACT (CR & M., MIDDLE 50%)	Test Optional*	18*	24-29*	26-29*	26	25-31	25-30	21-27*	20	24
	TUITION, FEES, ROOM & BOARD	\$23,120	\$47,074	\$62,750	\$53,774 in state	\$37,450	\$53,646	\$52,900	\$60,020	\$51,204	\$53,120
	ACCEPT AICE? AP? IB? DUAL ENROLLMENT (DE)? ALL?	AP, IB, DE	ALL	ALL	ALL ALL	ALL	ALL	ALL	ALL	ALL	ALL
	AVG HEED-BASED SCHOLARSHIP/GRANT AWARD	\$7,300	\$7,586	\$28,000	\$16,503	\$12,368	\$10,000	\$26,127	\$26,100	\$6,000	\$6,373
	AVG NON-HEED-BASED SCHOLARSHIP/GRANT AWARD	\$4,000	\$13,421	\$18,000	\$20,024	\$3,808	\$22,000	\$20,872	\$24,097	\$11,000	\$15,366
	TOP 3 MAJORS	NURSING	NURSING	MARINE SCIENCE	A EROSPACE ENG.	BUSINESS ADMIN.	A EROSPACE ENG.	BUSINESS ADMIN.	NURSING	SPORTS MGMT.	INT'L. BUSINESS MGMT.
	TOT SIMPORTS	BIOMEDICAL SCIENCES	PSYCHOLOGY	ENV. STUDIES	AERONAUTICAL SCIENCE	PSYCHOLOGY	MECHANICAL ENG.	NURSING	MARINE SCIENCE	EXERCISE SCIENCE	SPORTS MGMT.
		IMAGING (SONO, RAD, NUCWED)	BIOLOGY	ANIMAL STUDIES	MECHANICAL ENG.	COASTAL ENV. SCIENCE		BIOLOGY	AVIATION	BUSINESS ADMIN.	PSYCHOLOGY
		THE STATE OF THE S	Diocool	THE STATE OF THE S	THE CONTROL OF THE CO		COURT O' ILLI DELLINE		THE REAL PROPERTY OF THE PARTY	E CONTROL OF THE PARTY OF THE P	191choco di
		NOVA SOUTHEASTERN	RINGLING COLLEGE	ROLLINS	SAINT LEO	SOUTHEASTERN	STETSON	UNIVERSITY	THE UNIVERSITY	WARNER	
		UNIVERSITY	OF ART & DESIGN	COLLEGE	UNIVERSITY	UNIVERSITY*	UNIVERSITY*	OF MIAMI	OF TAMPA	UNIVERSITY	
	LOCATION	FT. LAUDERDALE, FL	SARASOTA, FL	WWW.rollins.edu WINTER PARK, FL	www.saintleo.edu SAINT LEO. FL	LAKELAND, FL	www.stetson.edu DELAND. FL	coral gables, FL	TAMPA, FL	LAKE WALES, FL	
	UNDERGROUATE/FULL TIME ENROLLMENT	6.300	1,650	2.112	2.282	6,209	3.150	10,736	9,600	1,068	
	PERCENTAGE OF UNDERGRADUATES FROM FLORIDA	59%	37%	48%	64%	64%	69%	27%	22%	92%	
	ADMISSION DEADLINE	NOV 1 ED/EA. FEB 1 REGULAR	ROLLING	NOV 1. JAN 5. FEB 1	Jan 15 Priority, Mar 1 Regular ROLLING	ROLLING	No. 190 No. 190 Let 1900	Nov 1 (ED1 & EA), Jan 1 (ED2 & RO)	EA: Nov. 15 / Reg. Mar1	ROLLING	
	MIDRANGE GPA	4.02	3,1	3.4	3.1 unweighted	3.32	3.84	3.8-4.0 unweighted	3.49 unweighted	3,25	
	MIDRANGE/AVG. SAT (CR & M, MIDDLE 50%)	1090-1330*	N/A*	1210-1360*	1050-1280	1061*	1120-1300*	1390-1500*	1215*	957*	
	MIDRANGE/AVG. ACT (CR&M, MIDDLE 50%)	24-31*	N/A*	26-30*	19-24	21*	24-30*	31-34	25*	18*	
	TUITION, FEES, ROOM & BOARD	\$48,833	\$60,374	\$71,690	\$37,960	\$37.900	\$64.040	\$75,280	\$43,438	\$35,160	
	ACCEPT AICE? AP? IB? DUAL ENROLLMENT (DE)? ALL?	ALL	ALL	ALL	ALL	ALL	ALL	ALL	ALL	ALL	
	AVG NEED-BASED SCHOLARSHIP/GRANT AWARD	not calculated	no data reported	\$35,000	\$7,400	\$18,000	\$38,367	\$33,681	\$12,959	\$9,756	
	AVG NON-HEED-BASED SCHOLARSHIP/GRANT AWARD	\$18,500	\$6,000	\$15,000-\$32,000	\$12,000	not calculated	\$28,516	\$23,103	\$8,589	\$12,341	
	TOP 3 MAJORS	MARINE BIOLOGY	COMPUTER ANIMATION	BUSINESS MGMT.	BIOLOGY	NURSING	PSYCHOLOGY	BIOLOGY	FINANCE	EXERCISE & SPORT STUDIES	
	101.5711105115	BIOLOGY (PRE-MED)	ILLUSTRATION	BIOLOGY	CRIMINAL JUSTICE	EDUCATION	FINANCE	HEALTH SCIENCE	BIOLOGY	BEHAVIORAL SCIENCES	
		PSYCHOLOGY	FILM	PSYCHOLOGY	RUSINESS	PSYCHOLOGY	HEALTH SCIENCE	RIISINESS	MARINE SCIENCE	RUSINESS ADMINISTRATION	

For more information, please visit our Web site: www.neuf.net



Campus Characteristics

- Location
- Campus / class size
- Majors / programs offered
- Professor accessibility
- Support services offered
- Student diversity
- Extracurricular activities
- Expenses v. financial aid



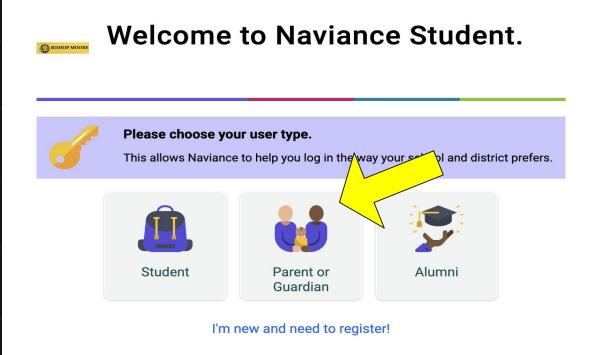
Bright Futures - FL only

Туре	16 High School Course Credits ¹	High School Weighted Bright Futures GPA	College Entrance Exams by High School Graduation Year (ACT®/CLT®/SAT®)	Volunteer Service Only	Paid Work Hours Only	Combination of Volunteer/ Paid Hours
FAS	4 - English (three must include substantial writing) 4 - Mathematics (at or above the Algebra I level) 3 - Natural Science	3.50	2023-24 Graduates: 29/96/1340 2024-25 Graduates: 29/96/1340	100 hours	100 hours	100 hours
FMS	(two must have substantial laboratory) 3 - Social Science 2 - World Language (sequential, in same language)	3.00	2023-24 Graduates: 25/84/1210 2024-25 Graduates: 25/84/1210	75 hours	100 hours	100 hours

Achieve the required minimum score on either the ACT®, CLT®, or SAT® college entrance exam by August 31 of high school graduation year.

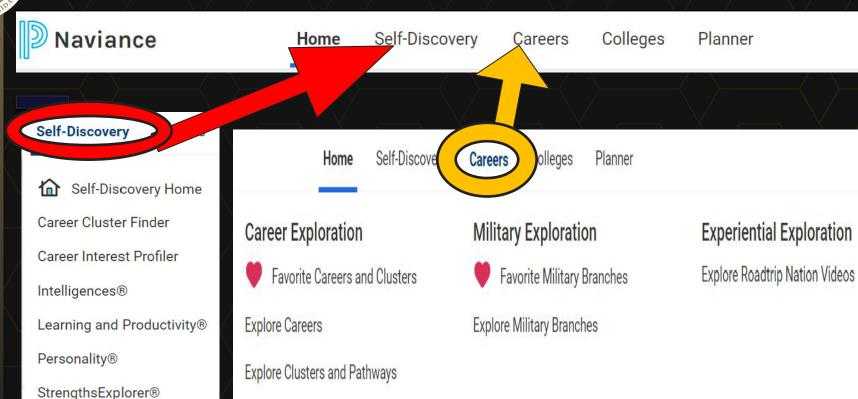


Naviance Student



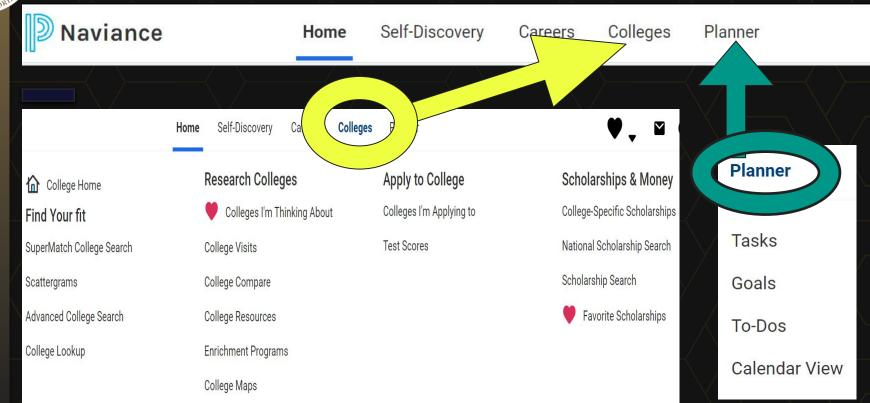


Naviance Student Tools





Naviance Student Tools





Scattergrams





Looking Ahead – This Year

- Testing Information Night (September 26, 2023)
- October (week of Oct 9): PSAT
- December: semester exams / posted grades
- January: PSAT results
- January/February: course selection meetings
- February 20: College Information Night
- February 24: College Fair
- March: Pre-ACT
- May: AP \$98 per test and final exams
- June: semester exams / posted grades



Looking Ahead – Next Year

As juniors, your students should:

- Maintain / slightly increase rigor and grades
- Show leadership / commitment with extracurriculars
- Explore careers / majors via Naviance
- Visit colleges (tours, fairs, with reps @ BMC)
- Take PSAT/NMSQT (Oct); SAT, ACT, or CLT (Nov Jun)
- Meet with assigned CCC counselor in spring



Empowering Students

Please partner with us in these areas:

- Affirming student strengths/limitations
- Encouraging self-advocacy
- Supporting academic integrity and responsibility
- Reinforcing follow-through w/ commitments
- Developing independence
 - *Waking Up *Laundry

*Budgeting

- *Making appts *Problem-solving
- *Cooking



ominute



Thank you!

Questions?